





Parks and Recreation

Monthly Report for April 2022


THE DIRECTOR'S BOX

'The Directors' Box'... Bob feels you need to know the following....April 2022

-This month we are highlighting the Youth and Seniors in our Community. On page four are highlights of our Youth Program entitled: KIDS UNLIMITED. On page five; our first hike in the Smokies was offered with mostly Seniors participating. Staff participated in the Senior Expo this year at the Senior Center on Chapman Highway.

And finally, on the last page of this report, please see the Weekend Tournaments and the projected revenue. So yes, we are true to our tag line....So much more than a walk in the park....!

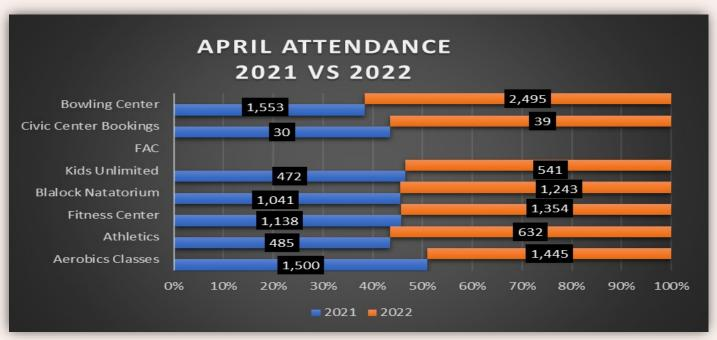
-Out Maintenance Team led by Joe Mattern spent a great deal of time this month trying to figure out a very bad water leak at our main pool at the Family Aquatics Center. With the help from our Water and Sewer Department, we are "pretty sure" we have solved this major water leak. The leak was occurring in the pit area, which is the pool's lowest point. Most people don't realize that the deepest part of the main pool is below the river level, which is only about 100 feet away. Therefore if a leak is in this area, the water from the leak gets absorbed by the river and we never see any evidence on the surface. However, based on the fact that water in the pool was dropping about 6" everyday, the knew we had a leak. Below are some pictures from this project. We feel this will save about \$15,000 dollars a year on our Water Bill. And finally, the Family Aquatics Center/City Park Pool is now 49 years old...



HIGHLIGHTS

- ◆ 141 New Memberships Sold
- ◆ 1445 Visits for our Aerobics Classes
- ◆ Bowling Center had 2,495 Bowlers





FY22 Resident vs Non-Resident Usage















DIVISION HIGHLIGHTED FOR APRIL

Kid's Unlimited Program

Supervisor, Deanna Hutchens

The Sevierville Parks and Recreation Department's Kids Unlimited Programs includes four different offerings throughout the year for children. <u>Active Afternoons</u> takes place each afternoon following the school day. <u>Summer Adventure</u> is a seven-week program held during the summer. <u>Flurry of Fun</u> takes place during the Christmas break and <u>Spring Extreme</u> is held during the week of spring break. Our goal with each of these programs is to provide fun, active, recreational activities for children ages 6 – 12 years old through all kinds of sports, field trips, and many more games and activities.

We had a blast during our recent **Spring Extreme Program.** During this program, the children enjoyed field trips to The Track Recreation Area, Sevier Air Trampoline Park, Westgate Resort Water Park, Greenbrier Campground and Governor's Crossing Cinemas, as well as many games and sports at the Sevierville Community Center.

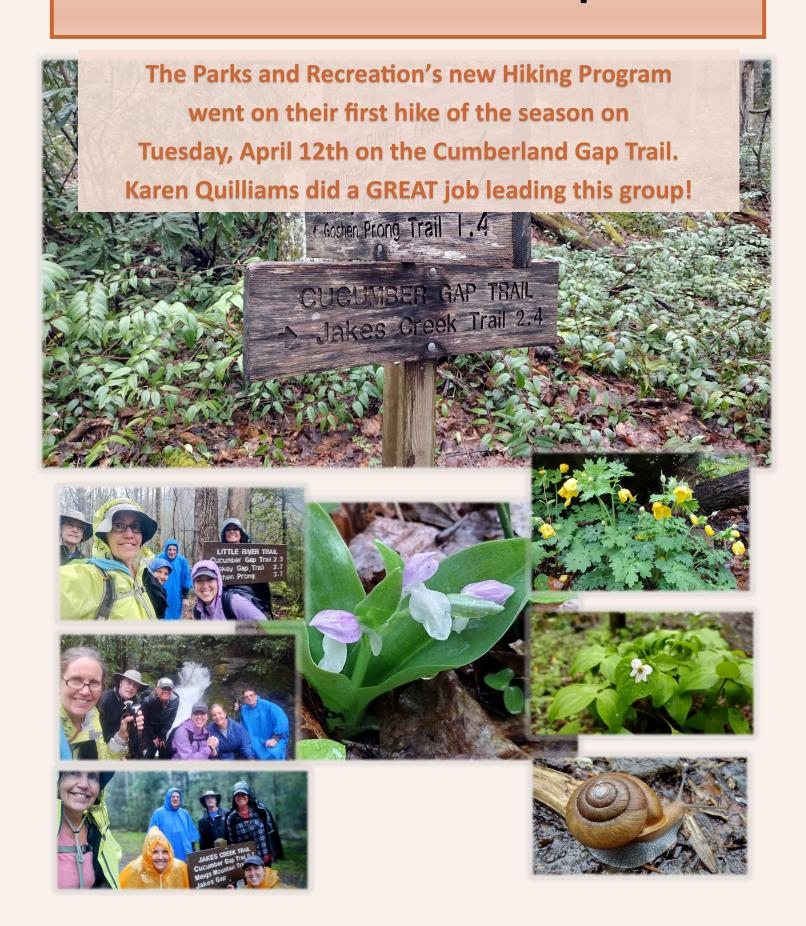


During the Active Afternoons Program, we try to intro-

duce the children to as many games and activities as possible, giving them a chance to learn and play. Below are some pictures of recent activities during the Active Afternoons Program.



Hike to Cumberland Gap Trail



Senior Expo

The Parks and Recreation Department participated in the 2022 Senior Expo at the Senior Center on Friday, April 22nd. Attendance was over 250 Seniors. We distributed the below flyer to highlight what we offer for the seniors in our community.



2022 Weekend Tournaments @ City Park

2022 Weekend Tournaments

| 2022 Weekend Tournaments | Sevierville City Park | | |
|-------------------------------|----------------------------|------------------------------|-------------------|
| | • | | Type of |
| <u>Date</u> | <u>Tournament Director</u> | <u>Tournament Type</u> | <u>Tournament</u> |
| May 20-22 | John Holland | FASA Softball | Α |
| May 27-29 | Missy Jones | USA Softball | Α |
| June 3-5 | KC Gann | USSSA Baseball | В |
| June 10-12 | Mark Chaney | Open Baseball | Α |
| June 17-19 | John Holland | FASA Softball | А |
| June 24-26 | Missy Jones | USA Softball | А |
| July 15-17 | KC Gann | USSSA Baseball | В |
| August 6 | Mike Caldwell | ISA Men's Woodbat World's | В |
| August 7 | Missy Jones | USA Softball Player Showcase | Α |
| September 2-4 | Ashley Finn | Open Softball | А |
| September 30-October 2 | KC Gann | USSSA Baseball | В |
| | | | |
| | | # of Tournaments Per Type | % TO DATE |
| Type A - Primarily out of sta | te TRAVELING teams | 7 | 28% |
| Type B - Regional TRAVELIN | G teams | 4 | 16% |
| Type C - Primarily local | | | |
| teams | | 0 | 0.00% |

| _ | | | | Spending and Tax Revenue Generation by Sector: | | | | | | | | | | | | |
|--------------------------------|--|----------------------------------|--|--|---------------------------------|----------------------|---------------------------------|------------------------------------|---------------------------------|-----------------------------|---------------------------------|---------------------|----------------------------|------------|---------------------------------|---|
| Weekend Tournaments 2022 | Estimated Event Attendance (Participants) | Estimated Total Attendance | Total Estimated Economic Impact | Hotels (52%) | Est. Local Tax Revenue | Restaurants (30%) | Est. Local Tax Revenue | Entertainment/ Leisure (10%) | Est. Local Tax Revenue | Retail/ Shopping (7%) | Est. Local Tax Revenue | Transportation (1%) | EstLocal Tax Revenue | Other (2%) | Est. Local Tax Revenue | Total Est. Local Tax. Revenue |
| July | 600 | 1,500 | \$360,000 | \$180,000 | \$2,700 | \$100,000 | \$675 | \$36,000 | \$113 | \$25,200 | \$236 | \$3,600 | \$0 | \$7,200 | \$45 | \$3,769 |
| August | 370 | 925 | \$222,000 | 111,000 | \$1,005 | 66,600 | \$416 | 22,200 | \$69 | 15,540 | \$145 | 2,220 | 0 | 4,440 | \$26 | \$2,324 |
| September | 400 | 1,200 | \$200,000 | 144,000 | \$2,160 | 06,400 | \$540 | 26,800 | \$90 | 20,160 | \$189 | 2,880 | 0 | 5,760 | \$36 | \$3,015 |
| October | 825 | 2,063 | \$495,000 | 247,500 | \$3,713 | 148,500 | \$626 | 49,500 | \$155 | 34,650 | \$325 | 4,950 | 0 | 9,900 | \$62 | \$5,102 |
| November | 0 | 9 | \$0 | 0 | \$0 | 0 | \$0 | 0 | \$0 | 0 | 50 | 0 | 0 | 0 | \$0 | \$0 |
| December | 0 | 0 | \$0 | 0 | \$0 | 0 | \$0 | 0 | \$0 | 0 | 50 | 0 | 0 | 0 | \$0 | \$0 |
| January | 0 | 0 | \$0 | 0 | \$0 | 0 | \$0 | 0 | \$0 | 0 | \$0 | 0 | 0 | 0 | \$0 | \$0 |
| February | 0 | 0 | \$0 | 0 | \$0 | 0 | \$0 | 0 | \$0 | 0 | 50 | 0 | 0 | 0 | \$0 | \$0 |
| March | 0 | 0 | \$0 | 0 | \$0 | 0 | \$0 | 0 | \$0 | 0 | 50 | 0 | 0 | 0 | \$0 | \$0 |
| April | 0 | 0 | \$0 | 0 | \$0 | 0 | \$0 | 0 | \$0 | 0 | \$0 | 0 | 0 | 0 | \$0 | 50 |
| May | 840 | 2,100 | \$504,000 | 252,000 | \$3,780 | 151,200 | \$945 | 50,400 | \$150 | 35,280 | \$331 | 5,040 | 0 | 10,080 | \$63 | \$5,276 |
| June | 1,900 | 4,950 | \$1,100,000 | 594,000 | \$8,910 | 356,400 | \$2,226 | 118,800 | \$371 | 83,160 | \$780 | 11,500 | 0 | 23,760 | \$149 | \$12,437 |
| Total | 5,098 | 12,738 | \$3,057,000 | 2,580,000 | \$38,700 | 917,100 | 5,732 | 305,700 | 955 | 213,990 | 2,006 | 30,570 | 0 | 61,140 | 302 | 52,005 |